



ATENA METAL BAFFLE | Standard serie

BAFFLE STANDARD SERIE



FEATURES

ELEMENTS DIMENSION

20 x 60 **25** x 50 Base 20 carrier Base 25 carrier

30 x 64 | 100 | 150 **30** x 200 | 300

TRB carrier with predefined for distances

TS carrier

40 x 100 | 140 | 180 variable

50 x 100 | 150 | 200 | 300 distances

Maximum Baffle lenght 4000 mm Other heights on request

Aluminum and steel, thickness according to the project and product requirements

STRUCTURE

Baffle interlocking carriers made up of 8/10 thickness black prepainted steel RAL/NCS post-painting on request | Locking system

ANTISEISMIC EQUIPMENTS

Atena antiseismic kits compulsory for buildings in 3 and 4 Class (NTC 2018 - § 7.2.3)

HANGERS

Double hanger with spring Threaded bar

BAFFLE COLORS

Atena White | Atena Silver RAL / NCS coating Wood effects Sublimation of images and effects

PERFORATION

To choose among Atena perforation range

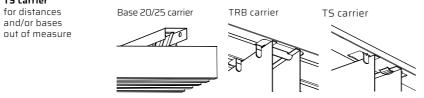
ACCESSORIES

Smooth closing caps on request, different heights kit with Tilt Spin system hook, Baffle and carriers joints, alignment clips

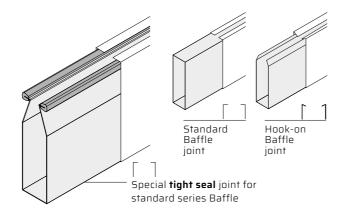
SOUND ABSORBERS

Black acoustic tissue Standard A1s2d0 | Plus A1 Black Ecofiber Bs2d0 Enveloped mineral fiber B2

Locking system



Baffle joints





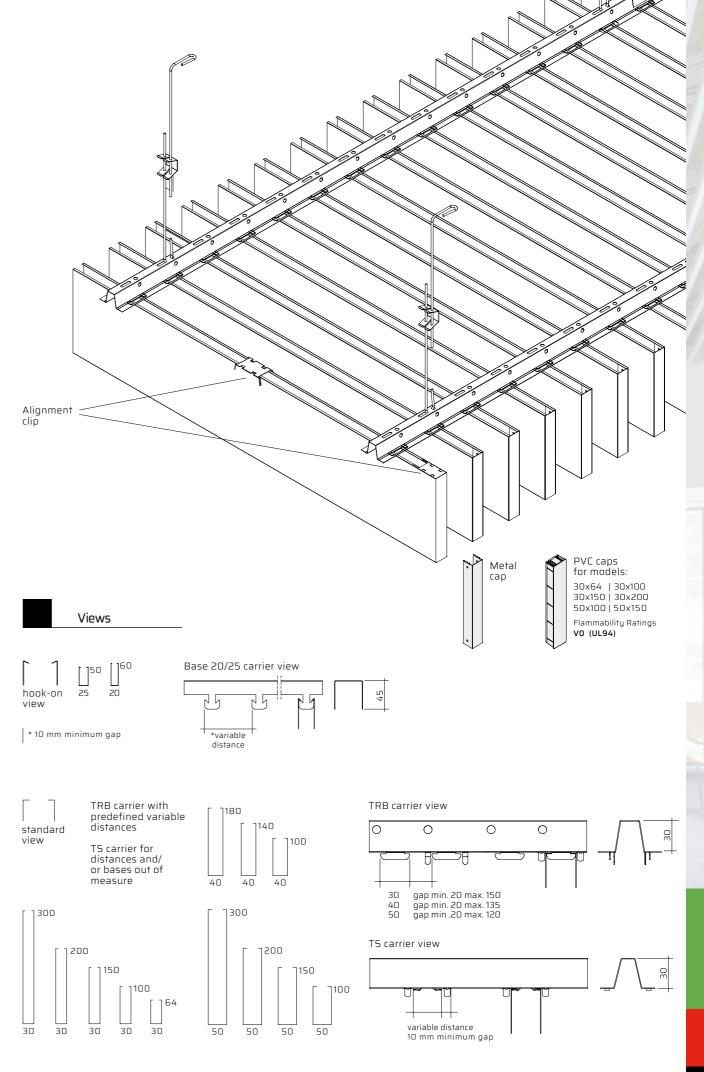


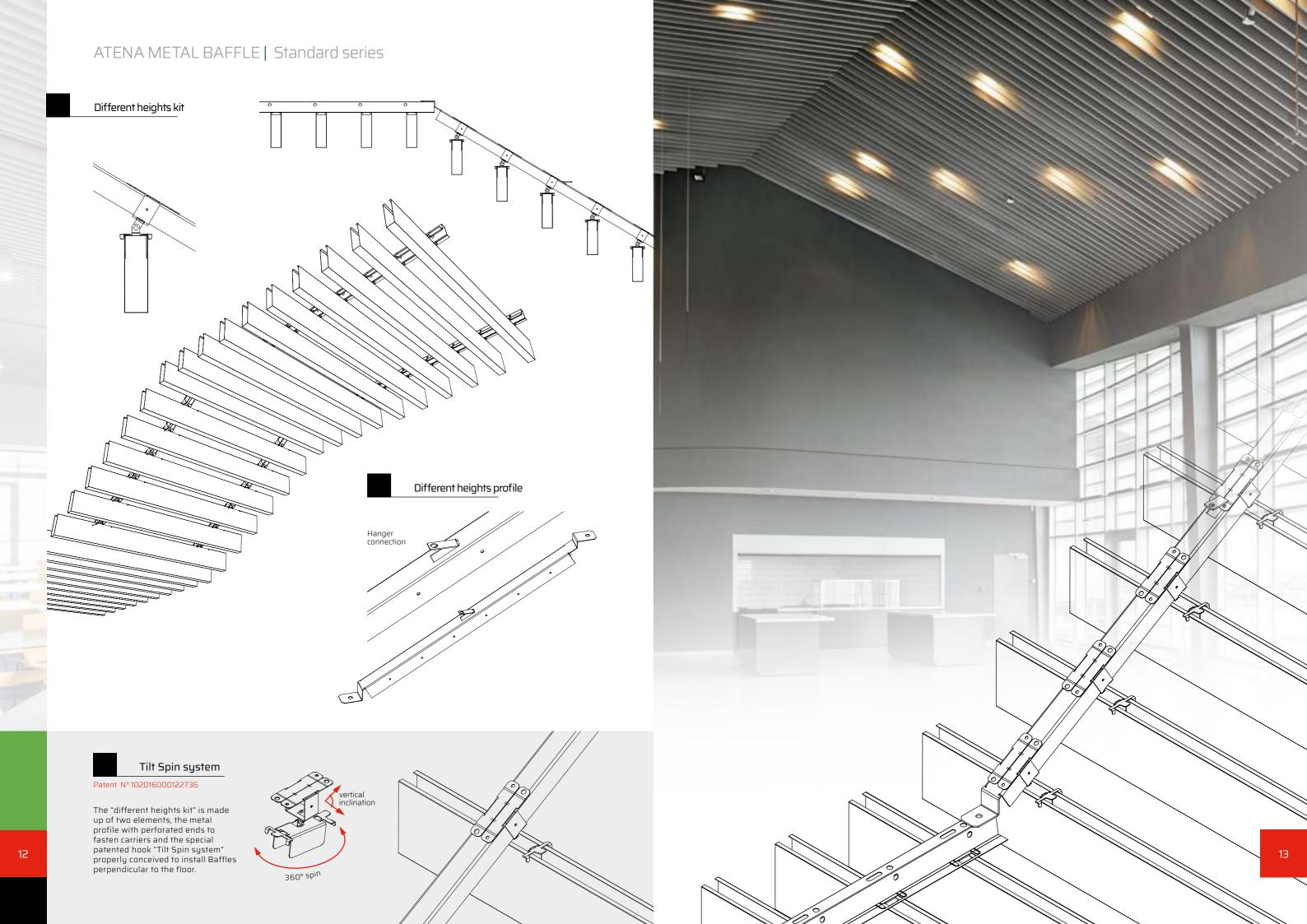














ATENA METAL BAFFLE | Lighting Baffle

LB30 - LB50


Properly conceived to achieve a perfect integration between lightings and metal ceilings the Lighting Baffle powered by Atena Lux technology are equipped with last generation fittings.

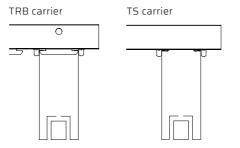
Developed according to the **Human Centric Lighting** Criteria, Atena Lux fittings are programmed in temperature, colour and intensity to satisfy the human biological cycle in order to improve the general comfort and the performance levels, in relation to the environment features and





its uses.





MATERIALS Aluminum | Steel

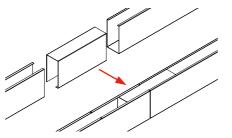
SOURCE Long lasting LED High level of chromatic index (CRI>90) LED closing heads kits (2 pcs) "RGB" and "TUNABLE WHITE" Balanced light emission Opal and microprismatic optics

LB 50 DIMENSIONS

50x100 | 150 | 200 | 300 Other heights on request

COMPONENTS

Smart drivers Joints to couple Baffles and Lighting Baffles Steel and aluminum Baffle caps Electric cable length 1m



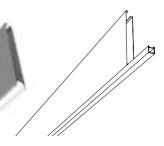
Perfect integration between **lightings** and metal ceilings

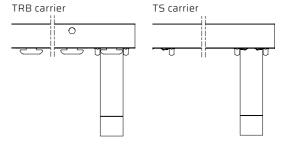
Schedule: source features

IP= Protection degree

CCT= Color temperature **CRI**= Chromatic index

LB30 **30**x64 **30**x100 **30**x150 **30**x200 **30**x300





MATERIALS Aluminum | Steel

* Width

561 mm

1121 mm

1681 mm

2241 mm

2801 mm

SOURCE Long lasting LED High level of chromatic index (CRI>90) "RGB" and "TUNABLE WHITE" Balanced light emission Opal and microprismatic optics

13

26

39

52

65

used both individually and in continuous rows.

30x64 | 100 | 150 | 200 | 300 Other heights on request

>80

>80

>90

>80

>80

COMPONENTS

CCT

4000 K

4000 K

4000 K

4000 K

4000 K

* Modular system with direct emission that can be $\,$ CCT= 3000 K on request

LB 50 DIMENSIONS

Smart drivers LED closing heads kits (2 pcs) Joints to couple Baffles and Lighting B. Steel and aluminum Baffle caps Electric cable length 1m

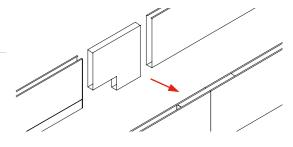
IP40

IP40

IP40

IP40

IP40



MODELS

IP40 500 mm 7,5 | 12,5 4000 K >90 1000 mm 15 | 25 4000 K >90 IP40 22,5 | 37,5 4000 K IP40 1500 mm >90 2000 mm 30 | 50 4000 K >90 IP40

CCT= 3000 K * Modular system with direct emission that can be used both individually and in continuous rows.

Programmed **lighting systems** able to mimic the **natural light** according the circadian biorhythms

Schedule: source features

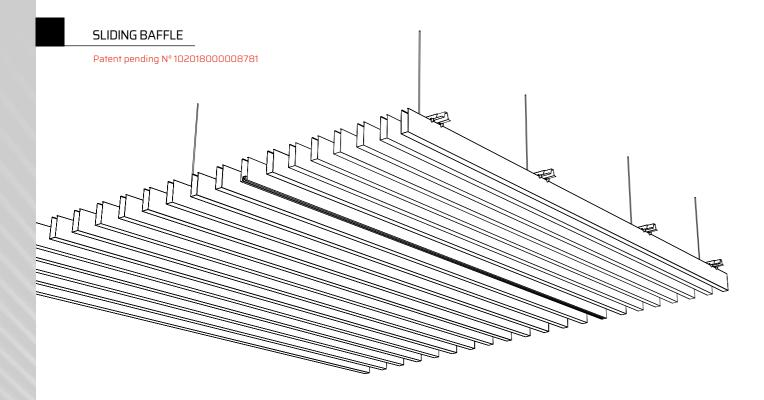
CCT= Color temperature

CRI= Chromatic index

IP= Protection degree



ATENA METAL BAFFLE | Sliding Baffle



FEATURES

ELEMENTS DIMENSION

30 x 64 | 100 | 150 **40** x 100 | 140

Maximum Baffle lenght 4000 mm Other heights on request

MATERIALS

50 x 100 | 150

Aluminum and steel, thickness according to the project and product requirements

STRUCTUR

TS-Sliding carrier made up of 10/10 black prepainted steel equipped with TS-Sliding brackets in 8/10 black prepainted steel

ANTISEISMIC EQUIPMENTS

Atena antiseismic kits compulsory for buildings in 3 and 4 Class (NTC 2018 - § 7.2.3)

HANGERS

Threaded bar

BAFFLE COLORS

Atena White | Atena Silver RAL / NCS coating Wood effects Sublimation of images and effects

PERFORATION

To choose among Atena perforation range

ACCESSORIES

Smooth closing caps on request, Baffle and carriers joints, alignment clips

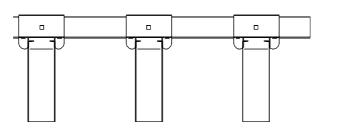
SOUND ABSORBERS

Black acoustic tissue Standard A1s2d0 | Plus A1 Black Ecofiber Bs2d0 Enveloped mineral fiber B2

Components

30x64 | 100 | 150 40x100 | 140 50x100 | 150







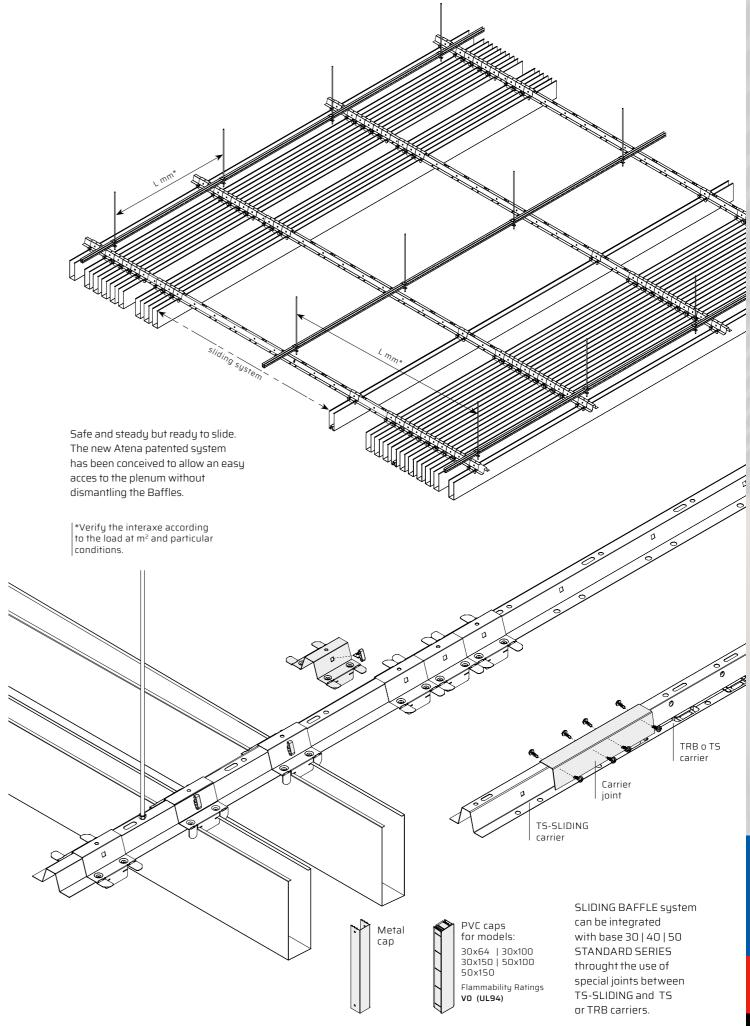














FREE FLOW T24

Patent N° 102016000122736



SPECIFICHE

ELEMENTS DIMENSION

30 x 64 | 100 | 150 | 200 **40** x 100 | 140 | 180 **50** x 100 | 150 | 200

Maximum Baffle lenght 4000 mm Other heights on request

MATERIALS

Aluminum and steel, thickness according to the project and product requirements

STRUCTURE

Easy B24 white | black | silver
Easy antisismico B24 white | black | silver
RAL/NCS coating
Baffle hooking:
Spin System | Tilt Spin system

ANTISEISMIC EQUIPMENTS

Atena antiseismic kits compulsory for buildings in 3 and 4 Class (NTC 2018 - § 7.2.3)

HANGERS

Twister, Nonius, 90° hanger, Double hanger with spring

BAFFLE COLORS

Atena White | Atena Silver | RAL / NCS coating Wood effects | Sublimation of images and effects

PERFORATION

To choose among Atena perforation range

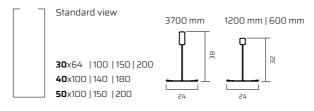
ACCESSORIES

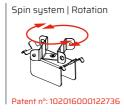
Smooth closing caps on request, Baffle joints, alignment clip

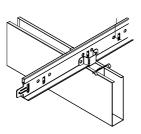
SOUND ABSORBERS

Black acoustic tissue Standard A1s2d0 | Plus A1 Black Ecofiber Bs2d0 Enveloped mineral fiber B2

Components

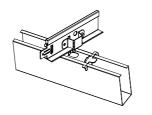






Tilt Spin system | Rotation and inclination





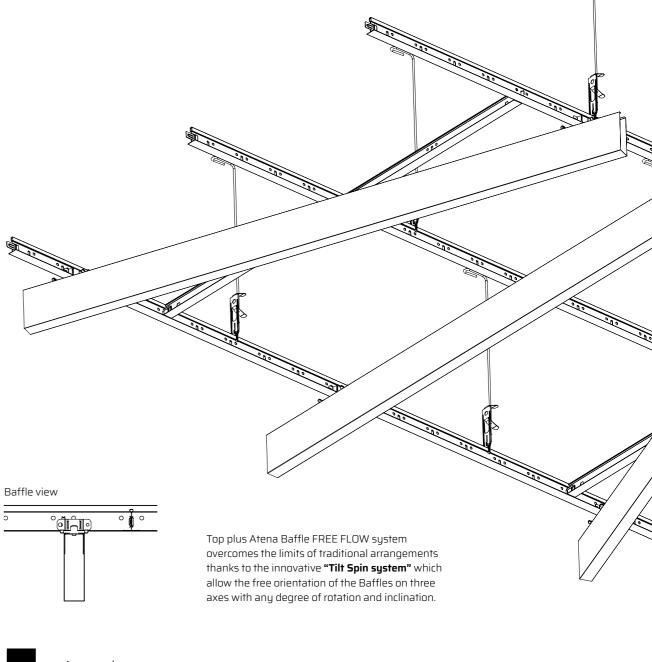






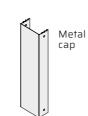






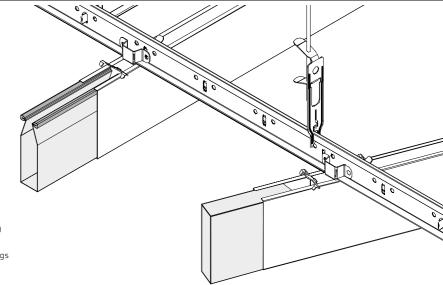
Accessories

As with all systems with standard Baffle sections, metal and PVC caps, standard and pressure joints can also be applied to this model.

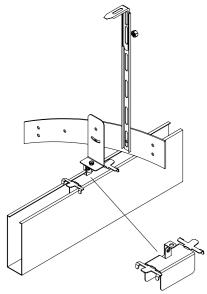






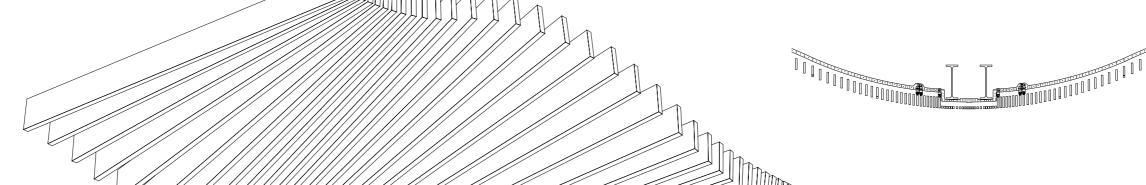






Plus

The vertical elements are hooked to an innovative bearing structure, made up of a wavy profile, equipped with special anchoring joints, which allow the free orientation of the Baffles on three axes with any degree of rotation and inclination.



FEATURES

ELEMENTS DIMENSION

30 x 64 | 100 | 150 | 200 | 300 **40** x 100 | 140 | 180 **50** x 100 | 200 | 300

Maximum Baffle lenght 4000 mm Other heights on request

Aluminum and steel, thickness according to the project and product requirements

STRUCTURE

Special custom made shaped profile equipped with brackets for hook-special profile connection and baffle fixing hook

ANTISEISMIC EQUIPMENTS

Atena antiseismic kits compulsory for buildings in 3 and 4 Class (NTC 2018 - § 7.2.3)

HANGERS

Holed bar with fixing bracket

BAFFLE COLORS

Atena White | Atena Silver RAL / NCS coating Wood effects Sublimation of images and effects

PERFORATION

To choose among Atena perforation range

ACCESSORIES

Smooth closing caps on request, Baffle joints, alignment clips

SOUND ABSORBERS

Black acoustic tissue Standard A1s2d0 | Plus A1 Black Ecofiber Bs2d0 Enveloped mineral fiber B2

Components

Standard view

50x100 | 200 | 300

30x64 |100 |150 **30**x200|300 **40**x100 | 140 | 180 50x100 Flammability Ratings

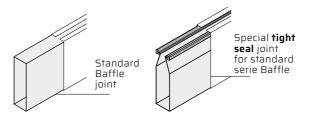
VO (UL94)

PVC caps for models: 30x64 | 30x100 30x150 | 30x200

cap



Joints





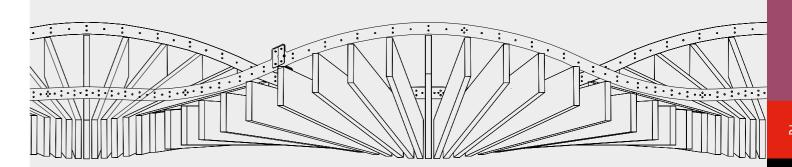


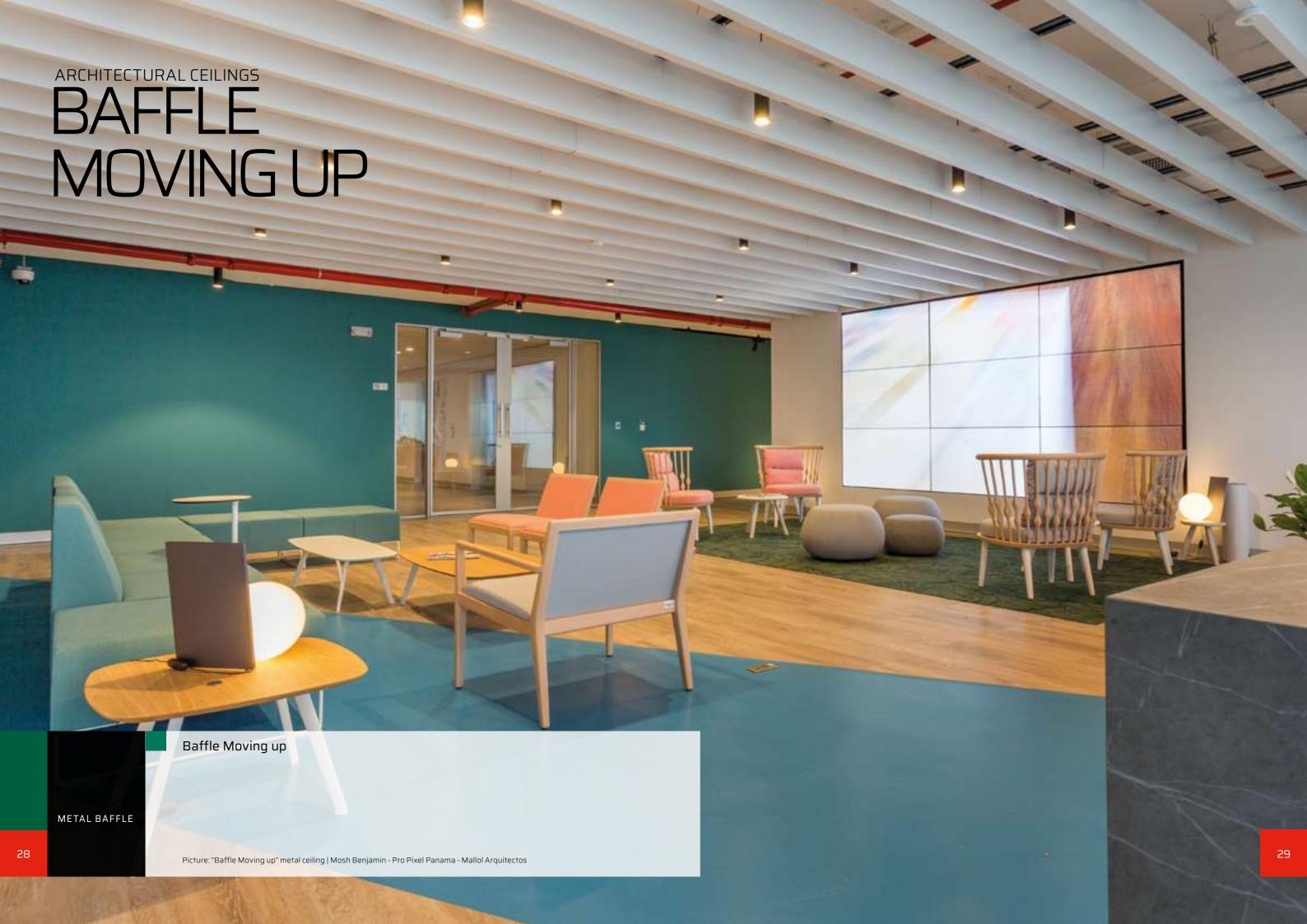













BAFFLE MOVING UP

Patent N°102017000047206



FEATURES

ELEMENTS DIMENSION

30 x 64 | 100 | 150 | 200 | 300 **40** x 100 | 140 | 180

50 x 100 | 200 | 300

Maximum Baffle lenght 4000 mm Other heights on request

MATERIALS

Aluminum and steel, thickness according to the project and product requirements

STRUCTURE

TS UP carriers in 8/10 black prepainted steel or with RAL/NCS post-painting. Special TS UP brackets equipped with hanging springs

ANTISEISMIC EQUIPMENTS

Atena antiseismic kits compulsory for buildings in 3 and 4 Class (NTC 2018 - § 7.2.3)

HANGERS

Double hanger with spring Threaded bar

BAFFLE COLORS

Atena White | Atena Silver | RAL / NCS coating Wood effects | Sublimation of images and effects

To choose among Atena perforation range

ACCESSORIES

Smooth closing caps on request, Baffle and carrier joints, alignment clips

SOUND ABSORBERS

Black acoustic tissue Standard A1s2d0 | Plus A1 Black Ecofiber Bs2d0 Enveloped mineral fiber B2

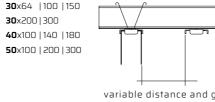
Components



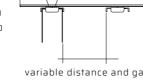
30x200|300 **40**x100 | 140 | 180

Standard view

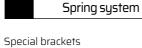
50x100 | 200 | 300



TS UP carrier view







equipped with hanging springs to be inserted in carrier slits properly conceived to assure fast locking and frequent Baffle dismounting.



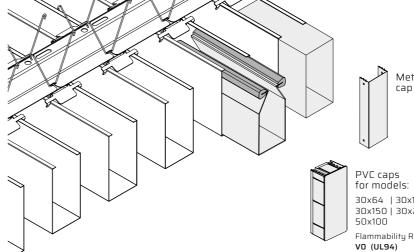








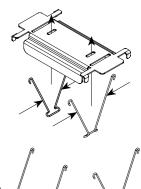






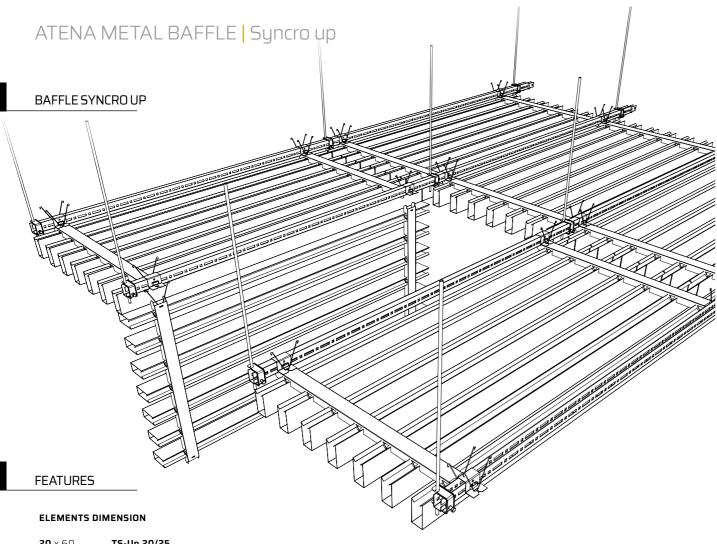
30x64 | 30x100 30x150 | 30x200

Flammability Ratings



TS UP Brackets





20 x 60 **TS-Up 20/25 25** x 50 **carrier**

40 x 100 **50** x 100

Maximum Baffle lenght 2000 mm

MATERIAL

5/10 aluminium and steel for Baffles base 20 h 60 7/10 aluminium and steel for Baffles base 25/30/40/50

STRUCTUR

Syncro Up carriers in 8/10 black prepainted steel fixed to "U" profiles in 15/10 galvanized steel through Syncro up brackets, springs and fixing clips

ANTISEISMIC EQUIPMENTS

Atena antiseismic kits compulsory for buildings in 3 and 4 Class (NTC 2018 - § 7.2.3)

HANGERS

Threaded bar

BAFFLE COLORS

Atena White | Atena Silver RAL / NCS coating Wood effects Sublimation of images and effects

PERFORATION

To choose among Atena perforation range

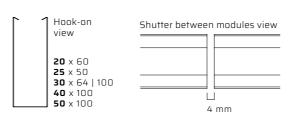
ACCESSORIES

Smooth closing caps on request, "U" profile joints

SOUND ABSORBERS

Black acoustic tissue Standard A1s2d0 | Plus A1 Black Ecofiber Bs2d0 Enveloped mineral fiber B2

Components



Syncro Up base 20|25 carrier view

Variable distance | 20 mm minimum gap

Syncro Up base 30|40|50 carrier view



Variable distance | 20 mm minimum gap







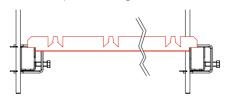


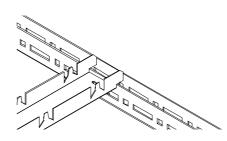




Easy installation steps

Syncro - up carrier "double face" mode to install "U" profile at the right distance

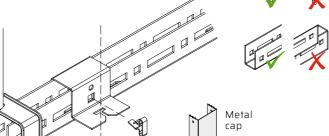


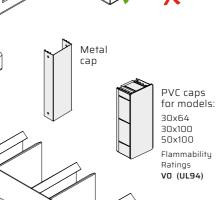





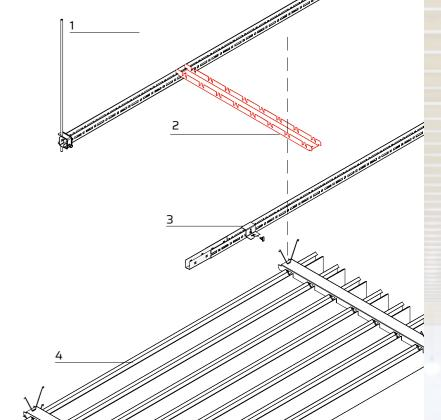
- 2. Special Syncro up carrier with dual funcion, as template to install "U" profile at right interaxe, as baffle carrier to create the baffle modules.
- 3. Syncro up brackets to with locking clip to install Baffle modules and secure the installation.
- Syncro up modules.






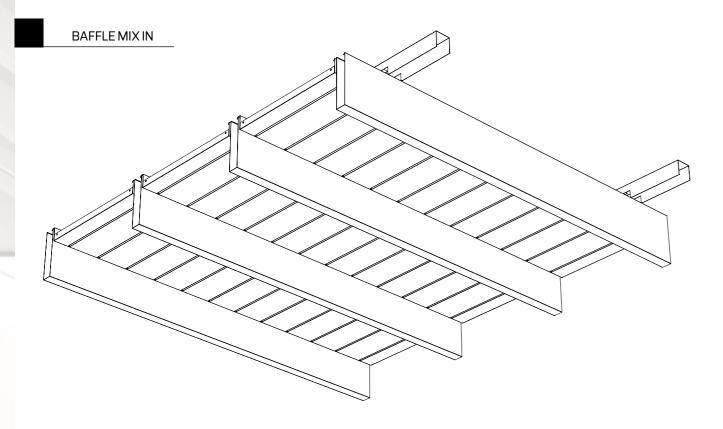








ATENA METAL BAFFLE | Mix in



FEATURES

ELEMENTS DIMENSION

Baffle: 30 x 150 Panels: custom made

Maximum Baffle lenght 2800mm Maximum Panels dimensions 400x2800mm

7/10 aluminum and steel, other thickness according to project /product requirements

STRUCTURE

MX carrier made up of 8/10 black prepainted steel or post-painted with color on request

ANTISEISMIC EQUIPMENTS

Atena antiseismic kits compulsory for buildings in 3 and 4 Class (NTC 2018 - § 7.2.3)

HANGERS

Threaded bar

BAFFLE COLORS

Atena White | Atena Silver RAL / NCS coating Wood effects Sublimation of images and effects

PERFORATION

To choose among Atena perforation range

ACCESSORIES

Smooth closing caps on request, Baffle and carrier joints, aligment clips

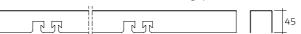
SOUND ABSORBERS

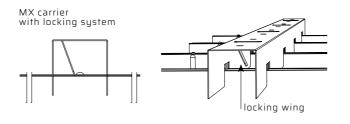
Black acoustic tissue Standard Als2d0 | Plus A1 Black Ecofiber Bs2d0 Enveloped mineral fiber B2

Components



MX carrier view | variable distance and gap







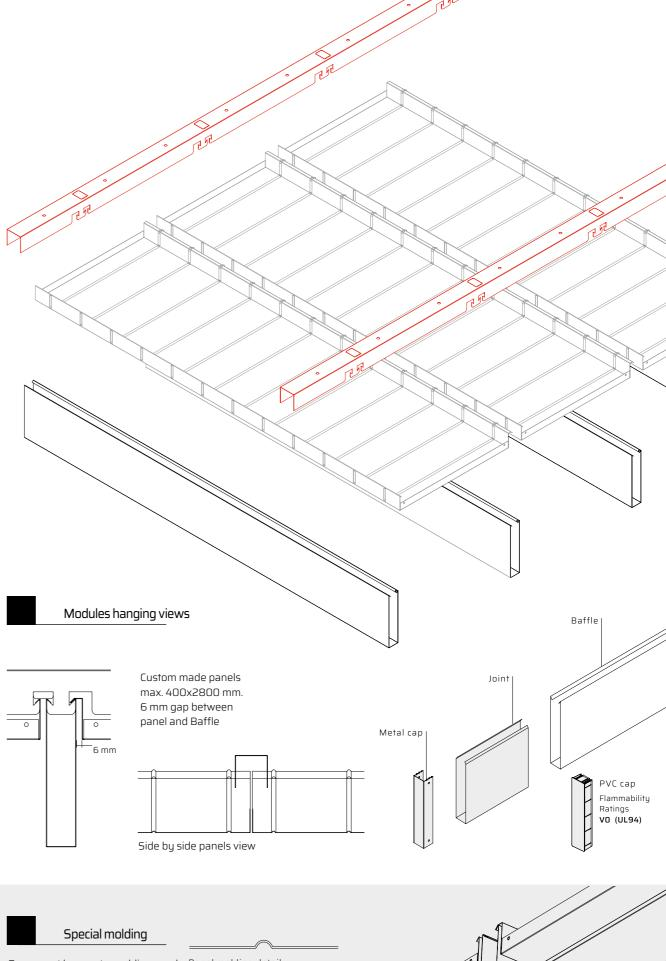






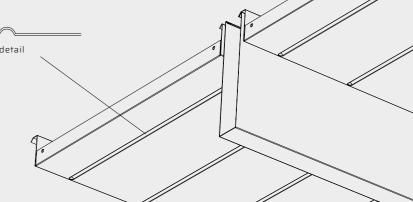






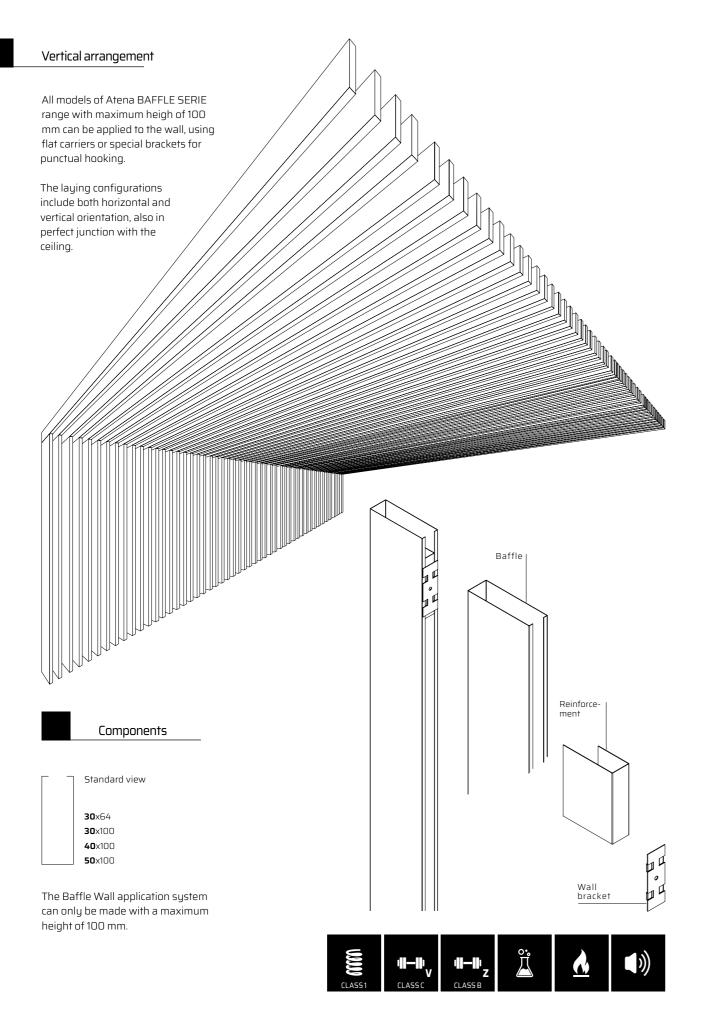
On request laser cuts, moldings and Panel molding detail bas-reliefs to create special visual effects.

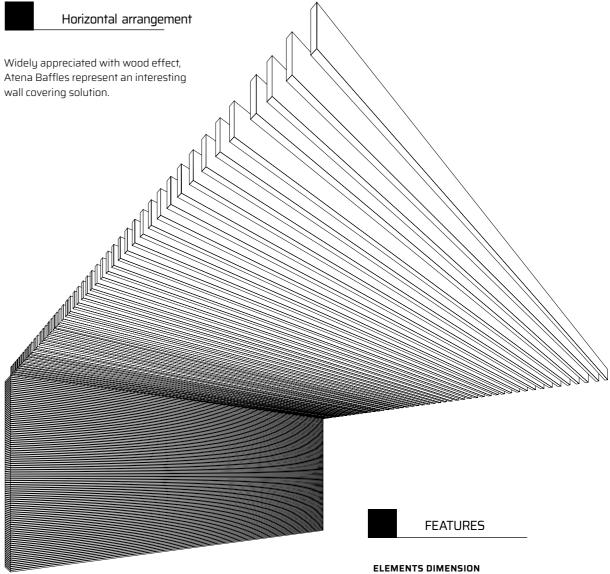
In the example, 400x1200 mm panels with molding at 100 mm distance.





ATENA METAL BAFFLE | Wall application







30 x 64 | 100 **40** x 100

50 x 100

Maximum Baffle lenght 4000 mm Other sizes on request

MATERIALS

Aluminum and steel, thickness according to the project and product request

STRUCTURE

Special brackets for puntual hooking and stiffening or TS flat carrier

BAFFLE COLORS

Atena white | Atena silver RAL / NCS coating Wood effects Sublimation of images and effects

PERFORATION

To choose among Atena perforation range

ACCESSORIES

Smooth closing caps on request, Baffle and carrier joints

SOUND ABSORBERS
Black acoustic tissue
Standard A1s2d0 | Plus A1
Black Ecofiber Bs2d0 Enveloped mineral fiber B2



SOUND ABSORPTION AND NOISE REDUCTION



Systems and sound-absorbing materials to achieve maximum acoustic performance.

In an environment correctly treated from the acoustic point of view, where everything is correctly balanced, people can enjoy a new sound dimension and experience a superior listening quality level. Chosen in smooth version Atena **Baffles** are compact, bright and thanks to their ultra-reflective surface the sound wave reverberates in the room; on the other hand, perforated with acoustic material, Atena Baffles balance the sound reverberation and absorption improving speech intelligibility.

Each environment needs a specific acoustic treatment: Require a specialized technical consulting to choose the right product in order to achieve the desired performance.

ACOUSTIC WAVE CONTROL

When everything is laid out correctly, the sound source seems to disappear, the environment itself gives the impression to vibrate and the receiver enjoy a unique listening experience: this is the effective and brilliant result of a specific design which takes into account all acoustic aspects, including, the physiological mechanisms of perception and the human ear functioning.










ACOUSTIC STANDARDS



Norme UNI EN 12354-1:2017, "Building acoustics - Estimation of acoustic performance of buildings from the performance of elements". Technical Report UNI TR 11175. Norme UNI 11532-1:2018 "Internal acoustical characteristics of confined spaces – Design methods and evaluation techniques".



SPECIAL ARCHITECTURAL SHAPES



Thanks to a thirty-year experience in the realization of **progressively more complex** projects, Atena aims to develop high performance architectural systems for ceilings and external coverings able to meet any specific requirements, creating amazing settings of **great visual impact**, and meeting the needs of an ever more sophisticated international market.

The ATENA technical office supports the designer in the choice of construction systems, materials and finishing and through the use of two-dimensional software and latest-generation 3D modelling programs such as CAD and SOLID EDGE is able

- preliminary and feasibility studies;
- simulation rendering of the intervention to be carried out;
- technical measurements and technical inspections;
- executive planning;
- installation assistance on site.



VARIETY OF CONFIGURATIONS

A wide range of technical solutions combined with

the highest executive precision.

Atena develops cutting-edge technical solutions to combine aesthetic and functional aspects where durability, corrosion resistance, recycled / recyclable material and optimization of installation phases are evaluated in an integrated way, in order to meet the most rigorous requirements of design standars and international building certification.







Special Wavy Baffle | Baffle Free Flow



SPECIAL FINISHING

Metal wood effect PVC covering Nanotech powder coatings **Sublimations Digital printing**

The **aesthetic metal finishing** represents an important phase of the manufacturing process, and includes a wide range of **decorative techniques**, high levels of **precision in execution**, continuous research of **new** materials and latest generation machines to ensure high quality standards.







L07 MEDIUM PINE

L13 CHENE IRLANDAIS





L17 OREGON 4

MADERA BRAZIL

Standard steel wood





LO5 MEDIUM DURMAST





DARK WALNUT

L06



CONCRETE

Sublimation



CORTEN



S16 CROCODILE









BLUE PRINCESS

RAINBOW PLUME

CALEIDO



LOUNGE



PERFORATION SET

PARALLEL PERFORATIONS

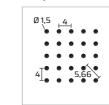
Ø = 0,75 ≤ 1,5 mm

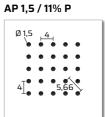
AP 0,75 / 2% P

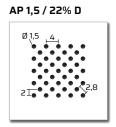
Ø 0,75 5

. . . .

4] 7,07

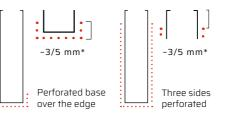


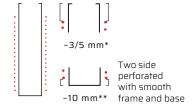




DIAGONAL PERFORATION

Ø = 0,75 ≤ 1,5 mm





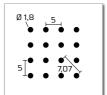
PARALLEL PERFORATIONS

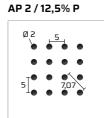
Ø = 1,8 ≤ 2 mm

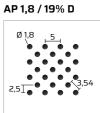
DIAGONAL PERFORATION

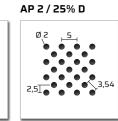
Ø = 1,8 ≤ 2 mm

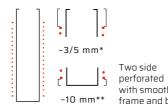
AP 1,8 / 9,5% P

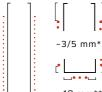


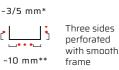












Perforations legend

- · · · · Perforated area
- According to holes interaxe:
- * * According to holes interaxe; not available for base 30 mm
- **Schedule**: thickness of drillable steel-aluminum NA= Not available

Two side

with smooth

CW= Maximum coil lenght PW= Maximum perf. width **6/10** for 30x100 | 50x100 only.

PERFORATIO	INS	0,5	0,6	0,7	CL	PW
AP 0,75/2%	Р	•	•	NA	1000	850
AP 1,5/11%	Р	•	•		1300	1300
AP 1,8/9,5%	Р				900	800
AP 2/12,5%	Р				1250	1200
AP 1,5/22%	D				1300	1300
AP 1,8/19%	D				900	800
AP 2/25%	D				1250	1200

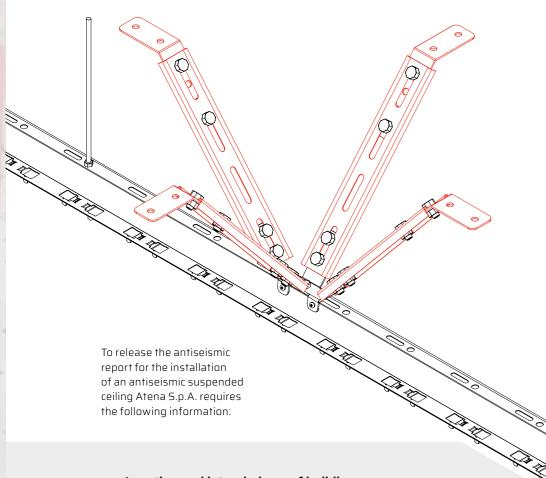
ANTISEISMIC FALSE CEILINGS

九

All Atena metal ceilings can be reinforced with **Atena Antiseismic Kit**, properly conceived to dissipate the seismic energy **preventing the metal ceiling fall**.

Atena offers a specialized technical consulting and releases a specific **antiseismic report**, where numbers and types of reinforced elements are indicated, according to the metal ceiling features and the seismic area of the site.

Atena antiseismic report complies with NTC and European standard for the building test and the **antiseismic certification**.



- Location and intended use of building;
- Type of construction of the building and floors (masonry, ca ...) where metal ceilings will be installed;
- Updated plans and sections 1:100 (paper or CAD) of the areas;
- Geological report, if available;
- Special prescription if required;

THE EXPERIMENTAL CAMPAIGN





The effectiveness of Atena's antiseismic systems has been tested by the **Department** of Civil, Construction and Environment Engineering (DICEA) of the University of Padua, which carried out the first international campaign of almost static and monotonous cyclic tests to verify the global seismic behavior of Atena Antiseismic metal ceilings.



INTEGRATED LIGHTINGS



Properly conceived to meet the requirement of **each specific environment**, the **Atena Lux** lighting devices, are developed to achieve a perfect technical and aesthetic **integration** between lighting and metal ceiling.

High lighting standard:

- Last generation long-lasting LED sources
- High Colour Render Index (CRI> 90)
- "RGB" and "TUNABLE WHITE" technology
- balanced light emission
- Opal and microprismatic optics
- Protection degree IP65



RIPRODURRE LA LUCE NATURALE

All Atena Lux lighting fittings are developed according to Human Centric Lighting criteria, therefore temperature, colour and intensity are programmed to satisfy the human biological cycle system in order to improve the general comfort and the performance levels, in relation to the environment features and its uses.

Picture: "Baffle Standard serie" metal ceiling









PERFORMANCE







FLEXION RESISTANCE Maximum span mm 1200 - 1 Class

EN13964

CORROSION RESISTANCE Galvanized steel products: C2 Class

Pre-painted galvanized steel products: C3 Class

Post-painted galvanized steel products: C4 Class Pre/post-painted aluminium products: C5 Class



(RH%) RELATIVE HUMIDITY RESISTANCE

Galvanized steel products: ≤ 90%

Pre/post-painted galvanized steel products: > 90%

Stainless steel and aluminium products: > 90%

FIRE REACTION UNI EN 13501-1

Structure, suspensions and wall angles: A1 Class

Smooth or perforated Baffle with Plus acoustic fleece: A1 Class Perforated Baffle with Standard acoustic fleece: A2s1d0 Class



ACOUSTICS

Information in "Acoustic Performance"



CLEANING

Wet cloth with warm water and neutral non-abrasive detergents.



COLOR STABILITY

In compliance with technical tolerances standard.

Test according the ΔE - CIELab method.

ISO 7724-2 (3)

C Class



DURABILITY OF PAINTED ITEMS

EN13964

GALVANIZED DURABILITY

B Class EN13964

SUSTAINABILITY



RELEASE OF DANGEROUS SUBSTANCES*

CAM 2.4.1.3 EN13964

FORMALDEHYDE* E1 Class

CAM 2.3.5.5



DISASSEMBLY*

Steel | Aluminium 100% recyclable CAM 2.4.1.1

MATERIAL DEMOLITION AND REMOVAL*

Non hazardous waste in complinace with CAM 2.5.1.



RECYCLED PRODUCT CONTENT*

CAM 2.4.1.8 compliance

GREEN BUILDING Requirements: LEED (BREEAM and ITACA for cross-section aspects)

* Data declaration as required by the ISO 14021 standard



TECHNICAL STANDARDS

All Atena metal ceilings are produced for **internal use** according to the technical rules for construction NTC 2018 and UNI EN 13964 standard.

For **external application**, metal ceilings and coverings have to be dimensioned on environment features, to list some of the possible examples: earthquakes, wind, thermal expansion, place of installation, use destination of the building and project requirements.

According to NTC 2018 and EUROCODICI each Atena product for interior application has its own D.o.P. (Declaration Of Performance) CE mark according to the European Law 305/2011.



BEARING CAPACITY AND FLEXION RESISTANCE

Limit states of bearing and flexion resistance of Atena structures and panels are reported in technical data sheets. Atena panels are classified in 1st Class of flexion resistance. Structures have generally a maximum span of 1200 mm. According to Techincal Norme for Construction - D.M. 14/01/2018, lighting elements and accessories must be fixed directly to the concrete and not load the metal ceiling system.

According to the engineering criteria of metal ceilings, panels are tested to support their mass and to maintain flatness and curvature properties. On request Atena S.p.A. can conceive and produce panels suitable to support additional loads, that must be clearly specified in terms of quantity, position and application modes.



COLOUR TOLERANCE

Atena S.p.A. has a **quality control management system** to ensure the compliance with law requirements in force and technical standard tolerances. All color controls included those on products made in different production periods or made and processed using raw materials and powders from different lots, are verified and test by Atena according the ΔE - CIELab method.



INDOOR WIND LOAD RESISTANCE

For the calculation on the panels mechanical strength Atena S.p.A. considered the vertical dead load.

Any upward thrusts that can overcome the dead weight of the metal ceiling **should be checked at project stage** by identifying critical areas where upward thrusts can occur, such as in entrances, near the doors or windows, on the corners of buildings, in the presence of large or permanent openings such as car parks or access routes.

In all these cases, the ceiling must be dimensioned to withstand any wind aspirations or pressures.

ATENA-IT.COM

DURABILITY

Atena metal ceilings are made of galvanized and painted materials suitable to the different **durability exposure classes** as set in UNI EN ISO 13964. Specifically, galvanized steel products are classified in exposure B class, painted steel products in C Class, the stainless steel and aluminum elements in D Class.

On request Atena S.p.A. can proceed with special treatments against galvanic and chemical corrosion in the most critical conditions.

EXPOSURE CLASS	ENVIRONMENT CONDITIONS	PRODUCTS DURABILITY CLASSIFICATION
Α	Buildings frequently exposed to relative humidity up to 70% and varying temperatures up to 25°C but with no corrosive pollutants.	Atena galvanized steel products
В	Buildings frequently exposed to relative humidity up to 90% and varying temperatures up to 30°C but with no corrosive pollutants.	Atena galvanized steel products
С	Exposure to an atmosphere with 90% humidity level and risk of condensation.	Atena post-painted steel, Stainless steel and aluminum products
D	Critical conditions.	Atena products with specific treatment on request

The durability of a material/component is the capability to maintain its performance properties and perform the required functions during a defined period; Since the "moment zero", when the component is installed and put into operation, to the "end of its life cycle".

The **performance properties** declared in D.o.P. (Declarations of Performance) provided by Atena S.p.A. are guaranteed, if the metal ceiling is installed in the environment conditions for which it has been conceived, the recommended maintenance is executed and it is not affected from inadequate treatments such as tampering, cuts, abrasion, damages which can interrupt the coated layer, please check with Atena's technical department the specific environmental conditions to which the product will be submitted in order to choose the most suitable material.



FIRE REACTION

All Atena metal ceilings comply with the Euroclass standard for building materials; systems, with holed or metal membrane with acoustic tissue "PLUS", are incombustible and come into **A1 Class**.





CHEMICAL CORROSION PROTECTION

According the UNI EN ISO 13964 standard all steel and aluminum components must be protected against corrosion in relation to exposure class. The material corrosion is a natural and irreversible deterioration process of the physical properties due to its slow and continuous consumption. The **corrosion resistance** is indicated as **low**, **medium** or **high**, near the **environment corrosion class**, in order to evaluate the performance of the coating in the environment and under operating conditions. It should be understood as an **indication of the effectiveness of a protection treatment for a given period of time.**

UNI EN ISO 12944-1 durability classes

- Low (L) = from 2 to 5 years
- Medium (M) = from 5 to 10 years
- High (H) = over 15 years

This is not a guarantee of durability, but an indication to schedule the maintenance tasks necessary to keep the **material's properties in relation to its life cycle**.

The durability tests based on the corrosion classes conducted by the Istituto Giordano S.p.A. on the galvanized steel, post-painted galvanized steel, pre-painted galvanized steel and aluminum Atena components used for the construction of metal ceilings, report excellent corrosion resistance and have been classified in **C5-M media**. Tests were carried out in compliance with UNI EN ISO 6270-2:2005 and 12944-6:2001 standards in humidistatic chamber with humidity atmospheres for the determination of moisture resistance and the protection of steel structures coating against corrosion. The excellent result has been confirmed by the **corrosion resistance tests in salt fog** conducted by the Istituto Giordano S.p.A. according to UNI EN ISO 9227:2012. As the laboratory environment can not represent the normal conditions of use, Atena S.p.A., according to its experience, recommends the choice of materials according to the classification given in the schedule on page 56.



PROTECTION AGAINST GALVANIC CORROSION

Electrochemical corrosion is due to the **contact of materials with different potentials** that produce galvanic currents.

In these cases Atena recommends the use of **polymer separators and/or the use of post-painted polyester-coated galvanized materials with at least 60 µm**; the paint is a good protection against galvanic corrosion in environment conditions that do not deteriorate the coated layer.

For specific applications, please check with Atena technical department the proper material according to the application field.

CLASS OF CORROSIVITY		INTERNAL ENVIRONMENTS	OUTDOOR ENVIRONMENTS
C1 VERY LOW r _{corr} ≤ 0,1*	NOT AGGRESSIVE ENVIRONMENT	Low humidity in heated environment, no pollution.	Dry or cold areas with very rare rain with very limited or absent moisture.
C2 LOW 0,1 < r _{corr} ≤ 0,7*	LITTLE AGGRESSIVE ENVIRONMENT	Temperatures and variable humidity in an no-heated environment, low pollution and moisture values.	Temperate areas with low pollution; Dry or cold areas with limited moisture; Countryside, small towns in hinterland.
C3 AVERAGE 0,7< r _{corr} ≤ 2*	AVERAGE AGGRESSIVE ENVIRONMENT	Moderate presence of moisture and pollution due to light productive processes.	Temperate zone with average pollution values (SO2 up to 30 µg /m³ or average chlorine content); Urban areas, seaside areas with low deposition of chlorides.
C4 HIGH 2 < r _{corr} ≤ 4*	AGGRESSIVE ENVIRONMENT	Frequent moisture and high pollution levels due to industrial processes and sports pools.	Very polluted urban areas, industrial districts, seaside with high deposition of chlorides.
C5-I VERY HIGH C5 -M MARINE 4 < r _{corr} ≤ 8*	HIGH AGGRESSIVE ENVIRONMENT	Caves.	Very serious pollution (SO2 up to 250 µg/m³); Areas with heavy industrialization, buildings on the coast.

^{*} ENVIRONMENTAL CLASSIFICATION AND CORROSION RATES r_{corr} [=] µm/year (zinc thickness loss)

Source: ISO 9223 - Corrosion of metals and their alloys - UNI EN ISO 14713 - Zinc Coatings, guidelines and recommendations

ENVIRONMENTAL STANDARD





GREEN ENERGY

By joining the "100% clean energy Dolomiti Energia" certification program, Atena uses **energy from renewable sources**.



GREEN BUILDING

Get credits for building certification according to the **LEED protocol** and to **BREEAM** and **ITACA** standards for crosscutting aspects, by using Atena products.



RECYCLED MATERIAL CONTENT

CAM 2.4.1.8 | LEED REQUIREMENT

Atena products are, as a whole, manufactured using recycling processes materials, the recycled content is calculated for each type of product, in compliance with C.A.M. requirements and declared according to the ISO 14021 standard.



RELEASE OF DANGEROUS SUBSTANCES

CAM 2.3.5.5 | LEED REQUIREMENT

Atena products **do not release dangerous substances** including formaldehyde. Paints and sublimations are carried out using VOC-free substances.



CONTENT OF SVHC

CAM 2.4.1.3 | LEED REQUIREMENT

Atena uses raw materials **free of SVHC** very high concern substances listed in "Candidate list of **SVHC"** released by the European Chemical Agency.



DISASSEMBLY

CAM 2.4.1.1 | LEED REQUIREMENT

Atena steel and aluminum products are **100% recyclable** and at the end of their life cycle can be prepeared for reuse, recovery, recycling and selective demolition.



MATERIALS DEMOLITION AND REMOVAL

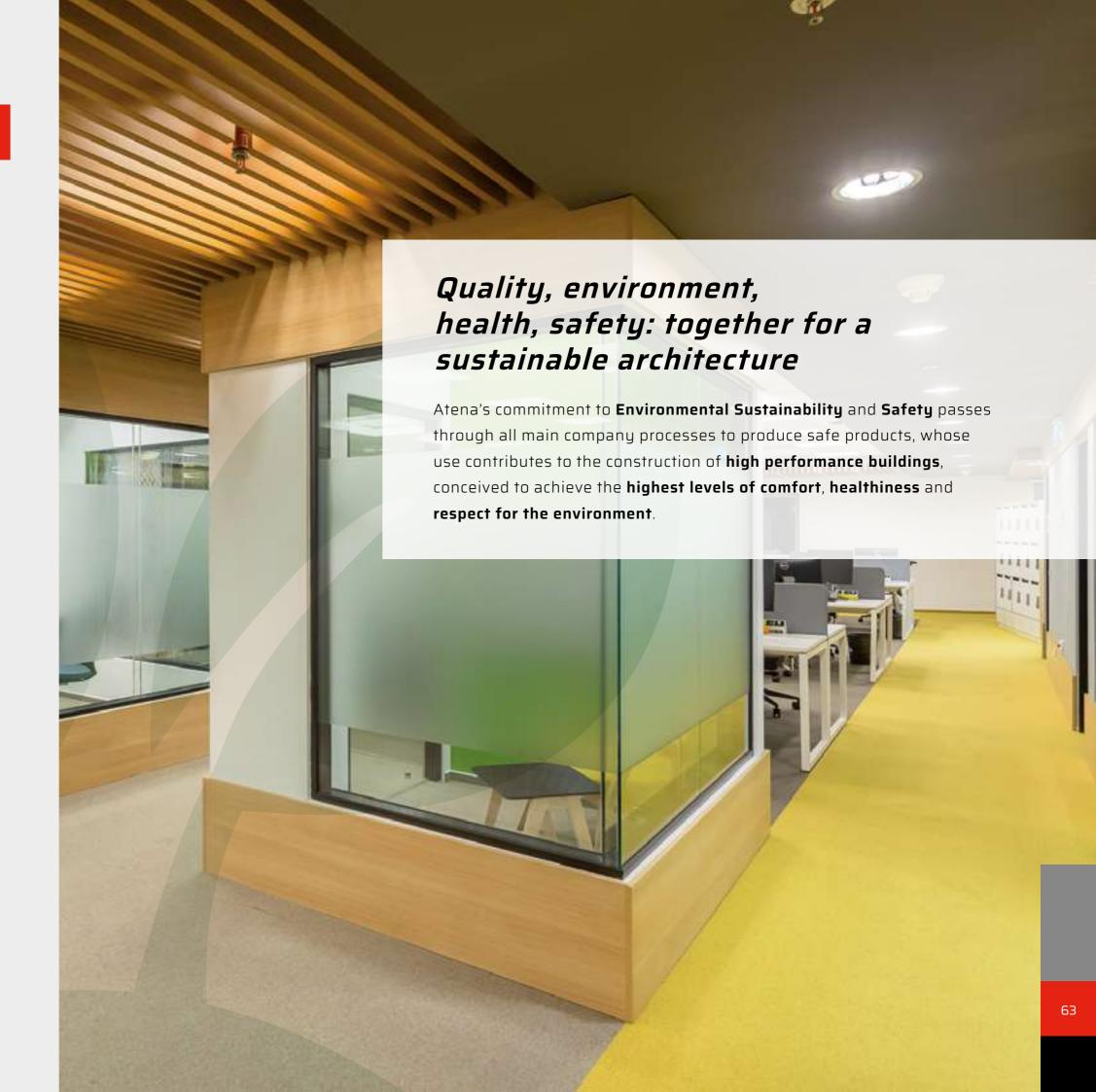
CAM 2.5.1. | LEED REQUIREMENT

At the end of their life cycle, the Atena products become **non-hazardous waste** that can be prepeared for re-use, recovery or recycling.



WASTE MANAGEMET

CAM 2.5.1. | LEED REQUIREMENT Atena uses **recyclable** packaging.







Atena Metal Baffle Rev 0 - 12/2019

Photos: istockphoto.com: p. 36,37,48,50 shutterstock.com: p. 36,37,46,47,50,56,62 fotolia.com: p. 36,37,49 Tamás Bujnovszky: p. 8 Benjamin Mosh - Pro Pixel Panama - Mallol Arquitectos: p. 2,28,53

The settings are reinterpreted with photorealistic reconstructions by Atena S.p.A. All rights reserved.





All dimensions are nominal and expressed in millimeters.
All weights are expressed net of tare.
All technical specification data and information can be changed without advise.
More details concernings colours, perforations, perimeter profiles and laying instructions are described in technical data sheets suitable on line: atena-it.com For further information please contact sales department:
tel. + 39 042175526 commerciale@atena-it.com



